Small Cap Value

Consistently Uncovering Value.

Profile

- —Disciplined investment process consistently executed since 1996
- -Seasoned team of 3 portfolio managers with an average of 31 years of experience
- -Limited institutional client base
- —\$1.0 billion AUM & AUA

Investment Process

Our Small Cap Value team employs a proprietary valuation process to identify the least expensive stocks in each sector which results in a candidate pool of 175 names. To discern value from the merely cheap, the team conducts extensive fundamental research in search of one of our five Value Buy Criteria:

- Resolvable short-term problem
- Catalyst for change
- Unrecognized assets
- Fundamental undervaluation
- Take-over potential

Portfolios are fully invested in 90 to 110 holdings with no position exceeding 3.5% in weight. The portfolio is always diversified across all sectors.

Team Continuity


Jason R. Ballsrud, CFA, 28 years Tasso H. Coin, CFA, 33 years Douglas G. Pugh, CFA, 33 years

LONG TERM. PROVEN. **3 styles + 7 strategies** ONE PEREGRINE.

Philosophy

"Outperformance is achieved by investing in companies that meet stringent valuation criteria and provide improving operating fundamentals."

Capturing Value Stock-by-Stock



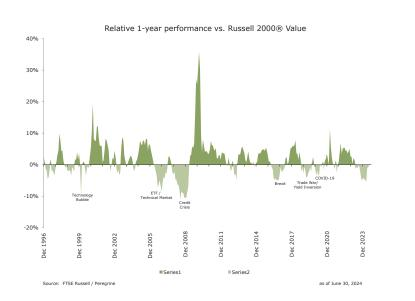
Portfolio Characteristics

P/E (forward 12)11.1x
P/Cash Flow8.4x
Р/В1.3х
ROE13.1%
Total Debt/Assets
Weighted Avg. Cap. (\$M)\$2,797
Weighted Median Cap. (\$M) \$2,372
Turnover (1 year) 38%
Stocks in portfolio101

Top 10 Holdings

Lantheus Holdings Inc. Brinker International Alpha/Omega Semiconductor Adtalem Global Education Inc. Barnes Group Inc. GMS Inc. PHINIA Inc. Six Flags Entertainment Asbury Automotive Group Carpenter Technology

Consistently Small Cap Value -



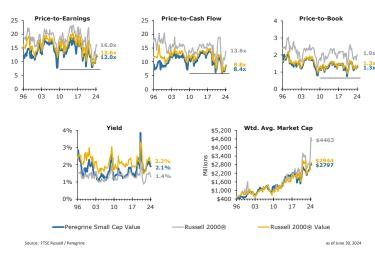
Peregrine Small Value Relative Performance Cycles-

Commitment

Peregrine's Client Service & Marketing professionals are dedicated to understanding your individual needs, assuring customized client service and developing a long-term, attentive relationship.

Stefanie M. Adams (612) 343-7660 Jaime Morgan (612) 343-7662

800 LaSalle Avenue - Suite 1750 Minneapolis, Minnesota 55402 (612) 343-7600 (888) 343-7600 peregrine.com



Peregrine Small Cap Value Composite -

	Periods Ending June 30, 2024									
	Second Quarter	Year- to-Date	One Year	Annualized					Since 1/1/1996	
				Three Years	Five Years	Ten Years	Fifteen Years	Twenty Years	Inception Annualized	Inception Cumulative
Peregrine Small Cap Value										
Composite gross of fees (%)	-1.9	1.7	10.1	1.0	7.8	6.8	12.0	8.2	10.1	1460.9
Composite net of fees (%)	-2.1	1.3	9.2	0.3	7.2	6.1	11.2	7.4	9.3	1174.5
Russell 2000 [®] Value (%)	-3.6	-0.9	10.9	-0.5	7.1	6.2	10.6	7.2	9.0	1062.2
Russell 2000® (%)	-3.3	1.7	10.1	-2.6	6.9	7.0	11.2	7.9	8.2	848.6

The Small Cap Value composite is compared to the Russell 2000® Value Index. The benchmark is most reflective of the objectives and holdings of the style. The composite includes all fully discretionary portfolios invested in Peregrine's Small Cap Value strategy. Net performance includes the effect of advisory or performance fees, while gross performance does not. Both gross and net performance reflect the reinvestment of dividends and interest, and the deduction of brokerage or other commissions, and any other expenses that a client would have paid or actually paid, other than custodial fees. Past performance is no guarantee of future results. As with any investment there is always potential for gains as well as the possibility of losses.