# Small Cap Value

Consistently Uncovering Value.



- Disciplined investment process consistently executed since 1996
- —Seasoned team of 3 portfolio managers with an average of 32 years of experience
- —Limited institutional client base
- -\$886 million AUM & AUA

#### **Investment Process**

Our Small Cap Value team employs a proprietary valuation process to identify the least expensive stocks in each sector which results in a candidate pool of 175 names. To discern value from the merely cheap, the team conducts extensive fundamental research in search of one of our five Value Buy Criteria:

- Resolvable short-term problem
- Catalyst for change
- Unrecognized assets
- Fundamental undervaluation
- Take-over potential

Portfolios are fully invested in 90 to 110 holdings with no position exceeding 3.5% in weight. The portfolio is always diversified across all sectors.

# **Team Continuity**

Jason R. Ballsrud, CFA, 28 years Tasso H. Coin, CFA, 34 years Douglas G. Pugh, CFA, 34 years

long term. proven.

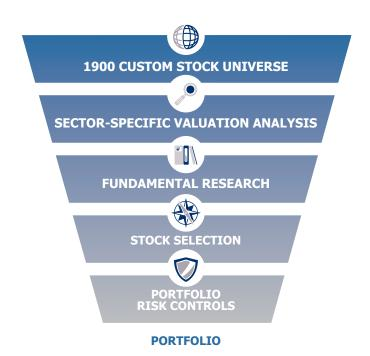
3 styles + 7 strategies

one peregrine.

# **Philosophy**

"Outperformance is achieved by investing in companies that meet stringent valuation criteria and provide improving operating fundamentals."

#### Capturing Value Stock-by-Stock



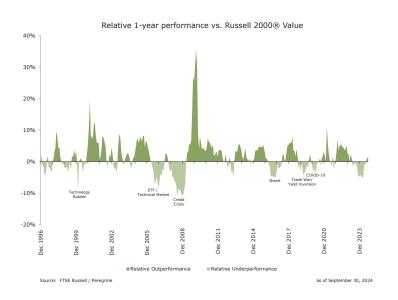
# Portfolio Characteristics

P/E (forward 12)	12.2x
P/Cash Flow	8.7x
P/B	1.3x
ROE	13.1%
Total Debt/Assets	57%
Weighted Avg. Cap. (\$M)	\$3,111
Weighted Median Cap. (\$M) \$	\$2,769
Turnover (1 year)	. 41%
Stocks in portfolio	101

# **Top 10 Holdings**

Lantheus Holdings Inc.
GMS Inc.
Pennant Group Inc.
CNX Resources Corp.
Barnes Group Inc.
Ryder Systems Inc.
Columbia Banking Sysems
PHINIA Inc.
Safehold Inc.
UMB Financial Corp.

### Consistently Small Cap Value —



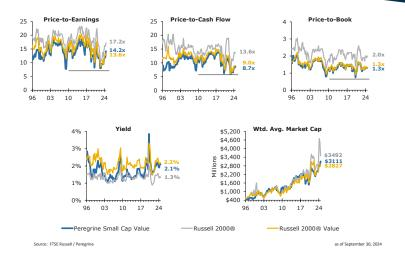
#### Commitment

Peregrine's Client Service & Marketing professionals are dedicated to understanding your individual needs, assuring customized client service and developing a long-term, attentive relationship.

Stefanie M. Adams (612) 343-7660 Jaime Morgan (612) 343-7662

800 LaSalle Avenue - Suite 1750 Minneapolis, Minnesota 55402 (612) 343-7600 (888) 343-7600 peregrine.com

### Peregrine Small Value Relative Performance Cycles-



### Peregrine Small Cap Value Composite —

	Periods Ending September 30, 2024									
				Annualized				Since 1/1/1996		
	Third Quarter	Year- to-Date	One Year	Three Years	Five Years	Ten Years	Fifteen Years	Twenty Years	Inception Annualized	Inception Cumulative
Peregrine Small Cap Value										
Composite gross of fees (%)	11.0	12.9	26.9	5.3	9.9	8.8	11.1	8.7	10.4	1632.8
Composite net of fees (%)	10.8	12.3	25.9	4.5	9.2	8.1	10.3	7.9	9.7	1312.0
Russell 2000® Value (%)	10.2	9.2	25.9	3.8	9.3	8.2	9.8	7.7	9.3	1180.2
Russell 2000® (%)	9.3	11.2	26.8	1.8	9.4	8.8	10.6	8.5	8.5	936.6

The Small Cap Value composite is compared to the Russell 2000® Value Index. The benchmark is most reflective of the objectives and holdings of the style. The composite includes all fully discretionary portfolios invested in Peregrine's Small Cap Value strategy. Net performance includes the effect of advisory or performance fees, while gross performance does not. Both gross and net performance reflect the reinvestment of dividends and interest, and the deduction of brokerage or other commissions, and any other expenses that a client would have paid or actually paid, other than custodial fees. Past performance is no guarantee of future results. As with any investment there is always potential for gains as well as the possibility of losses.